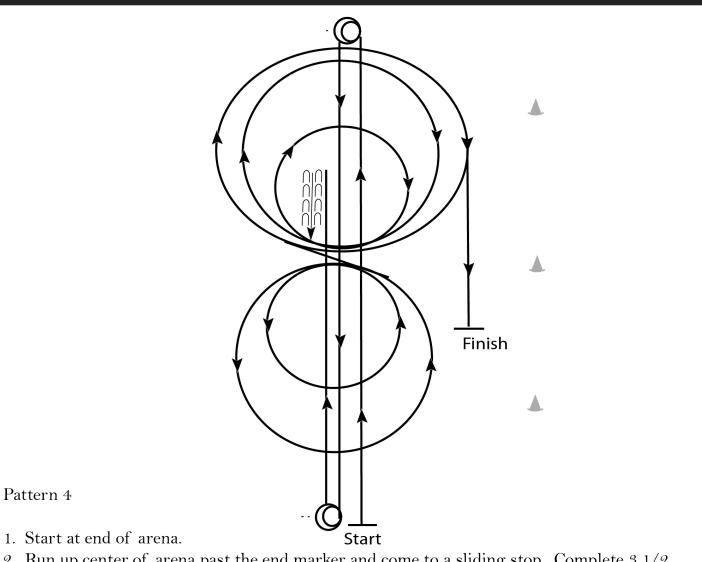
Working Cowhorse (All Working Cowhorse)

Show Date: May 10 - 12, 2024



- 2. Run up center of arena past the end marker and come to a sliding stop. Complete $3\ 1/2$ spins to the left.
- 3. Run to other end of arena past the end marker and stop. Complete 3 1/2 spins to the right.
- 4. Run past the center marker and stop.

erns.

seShowPatt

- 5. Back at least 10 feet in a straight line.
- 6. Complete 1/4 turn to the left, hesitate. Beginning on the right lead, complete 2 circles to the right, the first one small and slow, and the second large and fast. Change leads at the center of the arena.
- 7. Complete one small, slow circle and one large, fast circle. Change leads to the right.
- 8. Run around end of arena to the other side, past center marker, at least 20 feet from fence and come to sliding stop.
- 9. Hesitate to complete pattern.

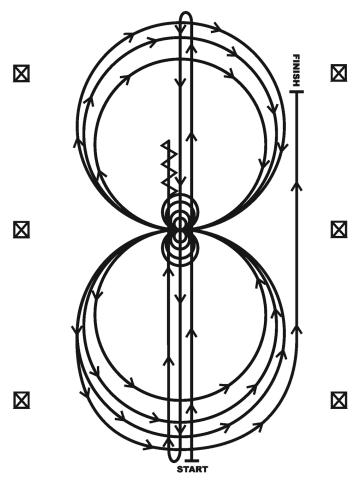
[NRCHAWC/4]

Mountains & Plains May Show Boxing (All Boxing)

Boxing (All Boxing)

Show Date: May 10 - 12, 2024

REINING PATTERN 1




- Run at speed to the far end of the arena past the endmarker and do a left rollback—no hesitation.
- Run to the opposite end of the arena past the end markerand do a right rollback—no hesitation.
- Run past the center marker and do a sliding stop. Back up to center of the arena or at least ten feet (three meters). Hesitate.
- 4. Complete four spins to the right. Hesitate.
- Complete four and one-quarter spins to the left so that horse is facing left wall or fence. Hesitate.
- 6. Beginning on the left lead, complete three circles to the left: the first circle large and fast; the second circle small and slow; the third circle large and fast. Change leads at the center of the arena.
- 7. Complete three circles to the right: the first circle large and fast; the second circle small and slow; the third circle large and fast. Change leads at the center of the arena.
- 8. Begin a large circle to the left but do not close this circle. Run straight up the right side of the arena past the center marker and do a sliding stop at least twenty feet (six meters) from wall or fence. Hesitate to demonstrate the completion of the pattern.

[R/AQHAP-1]

Reining (Novice, Hackamore/Snaffle-Bit)

Show Date: May 10 - 12, 2024

REINING PATTERN 1



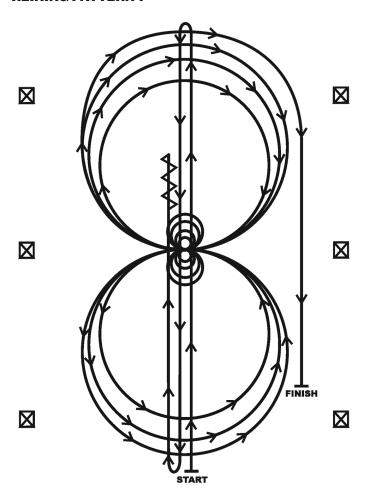
- Run at speed to the far end of the arena past the endmarker and do a left rollback—no hesitation.
- Run to the opposite end of the arena past the end markerand do a right rollback—no hesitation.
- Run past the center marker and do a sliding stop. Back up to center of the arena or at least ten feet (three meters). Hesitate.
- 4. Complete four spins to the right. Hesitate.
- Complete four and one-quarter spins to the left so that horse is facing left wall or fence. Hesitate.
- 6. Beginning on the left lead, complete three circles to the left: the first circle large and fast; the second circle small and slow; the third circle large and fast. Change leads at the center of the arena.
- 7. Complete three circles to the right: the first circle large and fast; the second circle small and slow; the third circle large and fast. Change leads at the center of the arena.
- 8. Begin a large circle to the left but do not close this circle. Run straight up the right side of the arena past the center marker and do a sliding stop at least twenty feet (six meters) from wall or fence. Hesitate to demonstrate the completion of the pattern.

[R/AQHAP-1]

Reining (Jr, Sr, Non-Pro/Am, Youth)

Show Date: May 10 - 12, 2024

REINING PATTERN 7



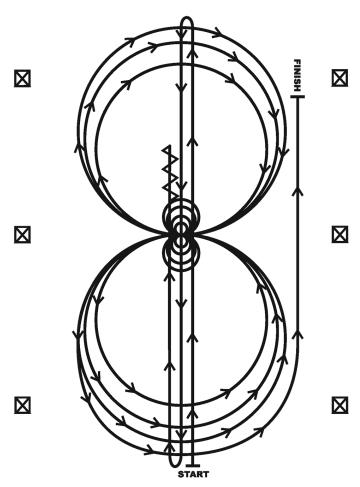
- Run at speed to the far end of the arena past the end marker and do a left rollback—no hesitation.
- Run to the opposite end of the arena past the end marker and do a right rollback—no hesitation.
- Run past the center marker and do a sliding stop. Back up to the center of the arena or at least ten feet (three meters). Hesitate.
- 4. Complete four spins to the right. Hesitate.
- Complete four and one-quarter spins to the left so that horse is facing left wall or fence. Hesitate.
- Beginning on the right lead, complete three circles to the right: the first two circles large fast; the third circle small and slow. Change leads at the center of the arena.
- 7. Complete three circles to the left: the first two circles large fast; the third circle small and slow. Change leads at the center of the arena.
- 8. Begin a large circle to the right but do not close this circle. Run straight down the right side of the arena past the center marker and do a sliding stop at least twenty feet (six meters) from the wall or fence. Hesitate to demonstrate completion of the pattern.

[R/AQHAP-7]

Ranch Reining (All Ranch Reining)

Show Date: May 10 - 12, 2024

REINING PATTERN 1

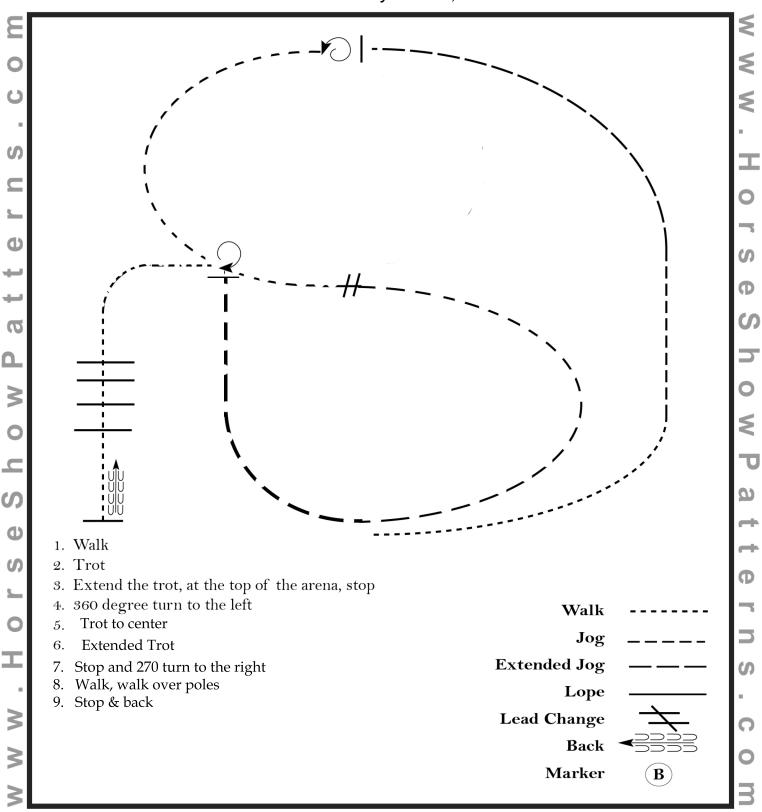


- Run at speed to the far end of the arena past the endmarker and do a left rollback—no hesitation.
- Run to the opposite end of the arena past the end markerand do a right rollback—no hesitation.
- Run past the center marker and do a sliding stop. Back up to center of the arena or at least ten feet (three meters). Hesitate.
- 4. Complete four spins to the right. Hesitate.
- Complete four and one-quarter spins to the left so that horse is facing left wall or fence. Hesitate.
- 6. Beginning on the left lead, complete three circles to the left: the first circle large and fast; the second circle small and slow; the third circle large and fast. Change leads at the center of the arena.
- 7. Complete three circles to the right: the first circle large and fast; the second circle small and slow; the third circle large and fast. Change leads at the center of the arena.
- 8. Begin a large circle to the left but do not close this circle. Run straight up the right side of the arena past the center marker and do a sliding stop at least twenty feet (six meters) from wall or fence. Hesitate to demonstrate the completion of the pattern.

[R/AQHAP-1]

Ranch Riding (All Walk Trot)

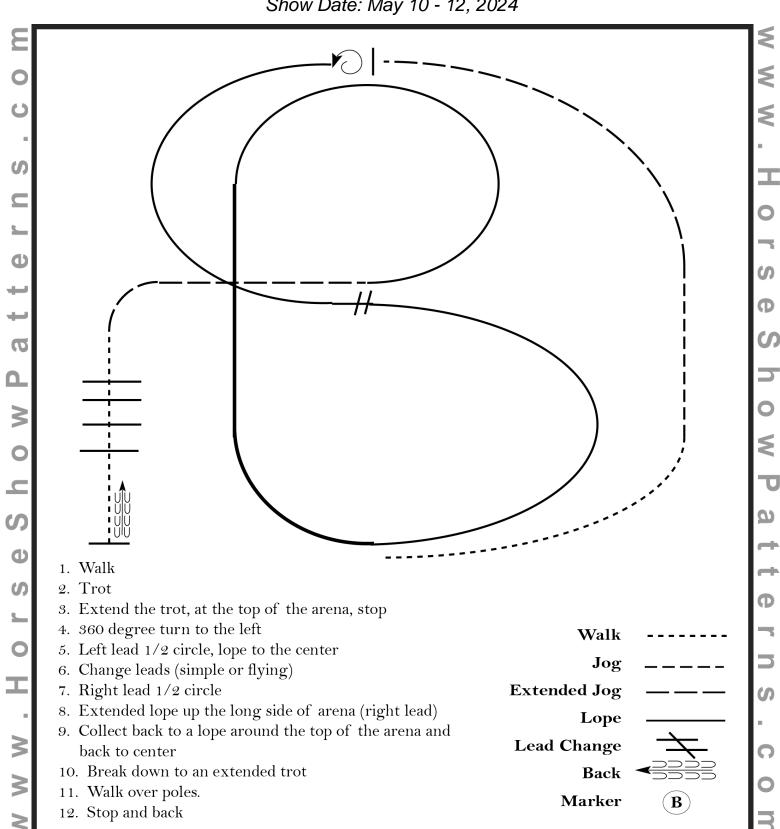
Show Date: May 10 - 12, 2024



[RR/1]

Ranch Riding (All Ranch Riding)

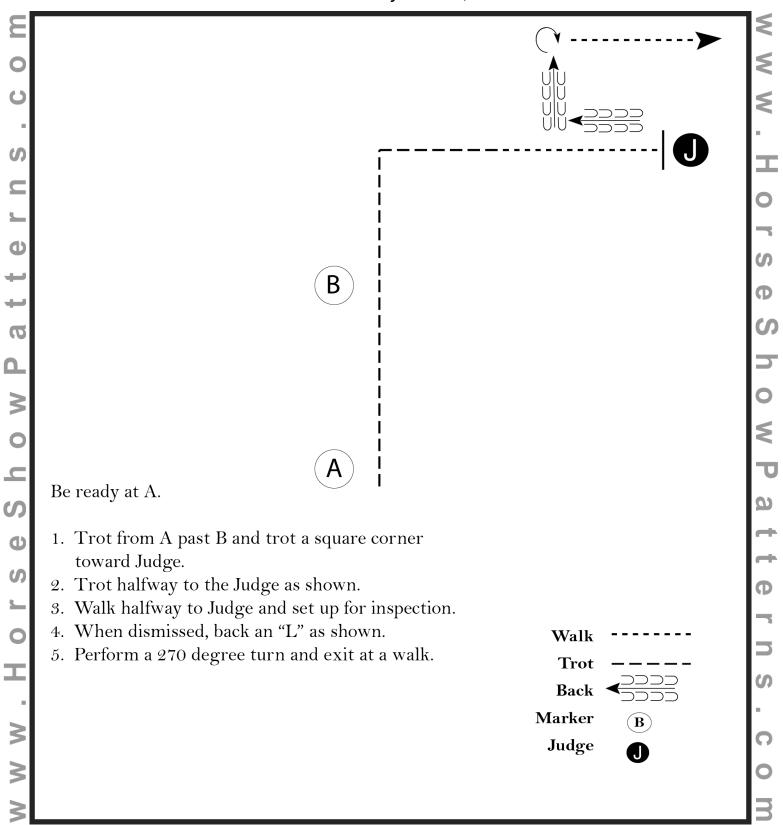
Show Date: May 10 - 12, 2024



[RR/1]

Showmanship (All Walk Trot)

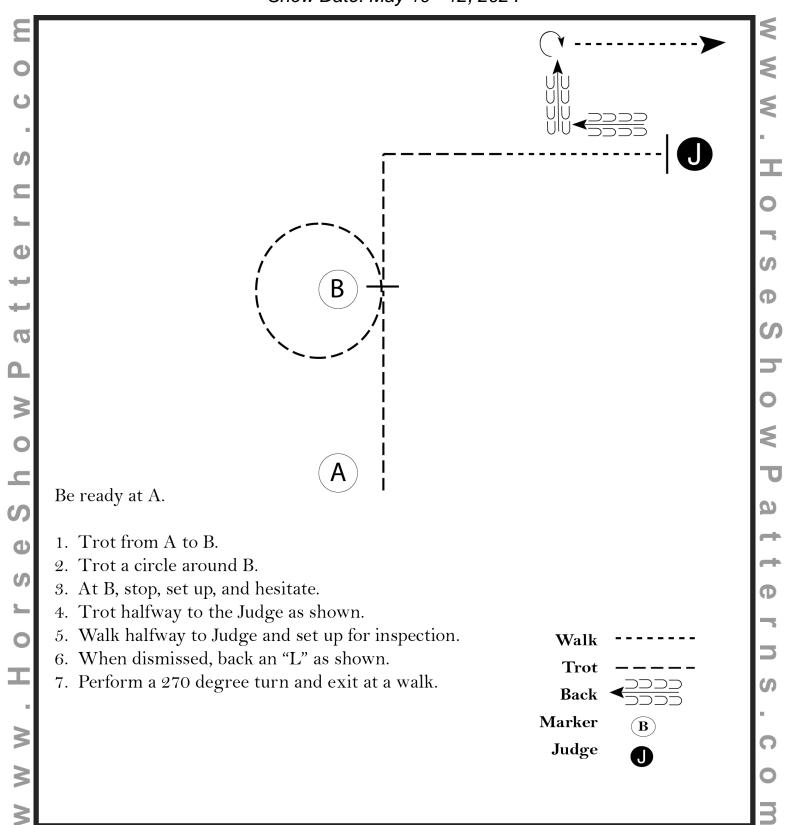
Show Date: May 10 - 12, 2024



[S/1-106]

Showmanship (All Novice/Masters)

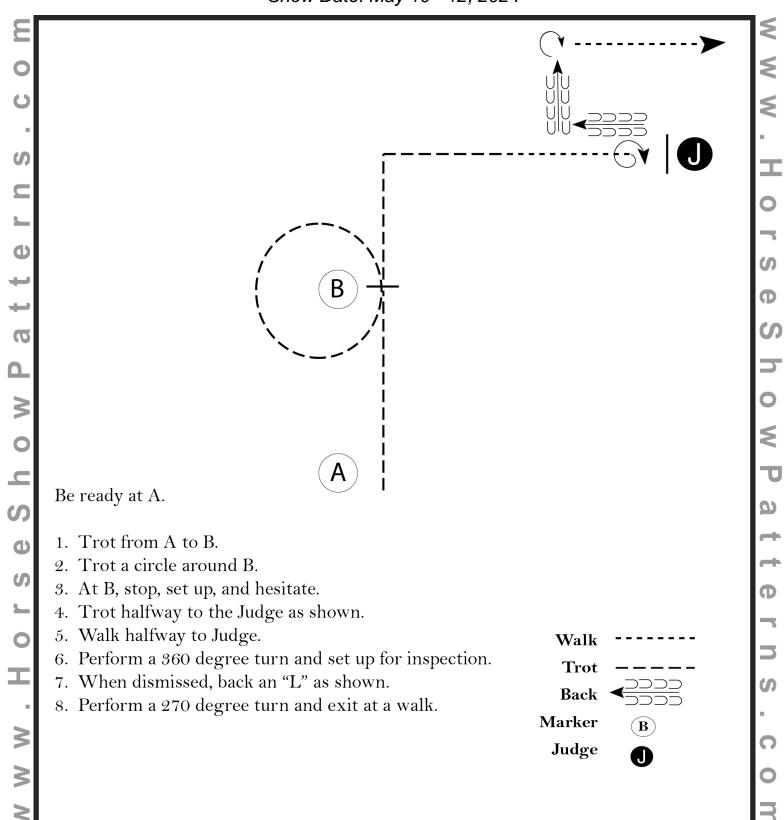
Show Date: May 10 - 12, 2024



[S/2-106]

Showmanship (Non Pro/Amateur/Youth/Select)

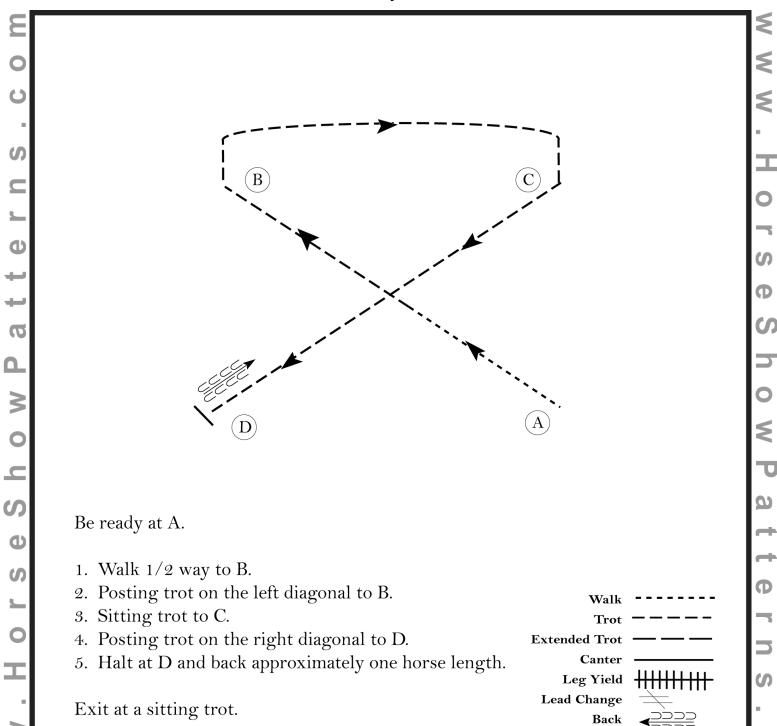
Show Date: May 10 - 12, 2024



[S/3-106]

Hunt Seat Equitation (All Walk Trot)

Show Date: May 10 - 12, 2024

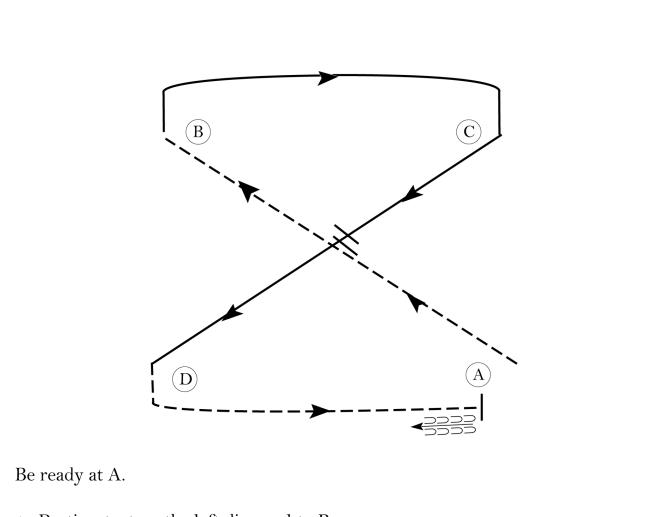


[HSE/WT-24]

Marker Sidepass Hand Gallop

Hunt Seat Equitation (All Novice/Masters)

Show Date: May 10 - 12, 2024



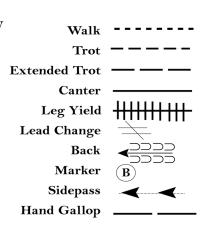
- 1. Posting trot on the left diagonal to B.
- 2. Canter on the right lead to and around C and 1/2 way to D.
- 3. Change leads and canter to D.
- 4. Posting trot on the right diagonal to A.
- 5. Halt at A and back approximately one horse length.

Exit at a sitting trot.

D

e Show P

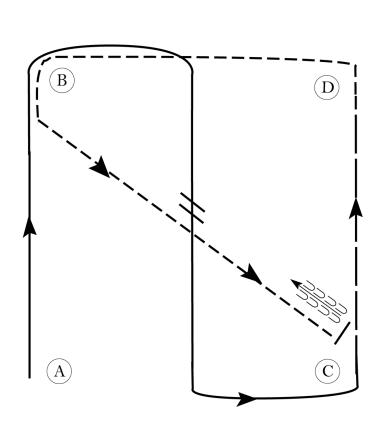
S



[HSE/2-24]

Hunt Seat Equitation (Non Pro/Amateur/Youth/Select)

Show Date: May 10 - 12, 2024

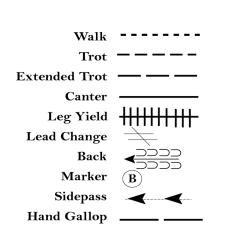


Be ready at A.

Ф

seShowP

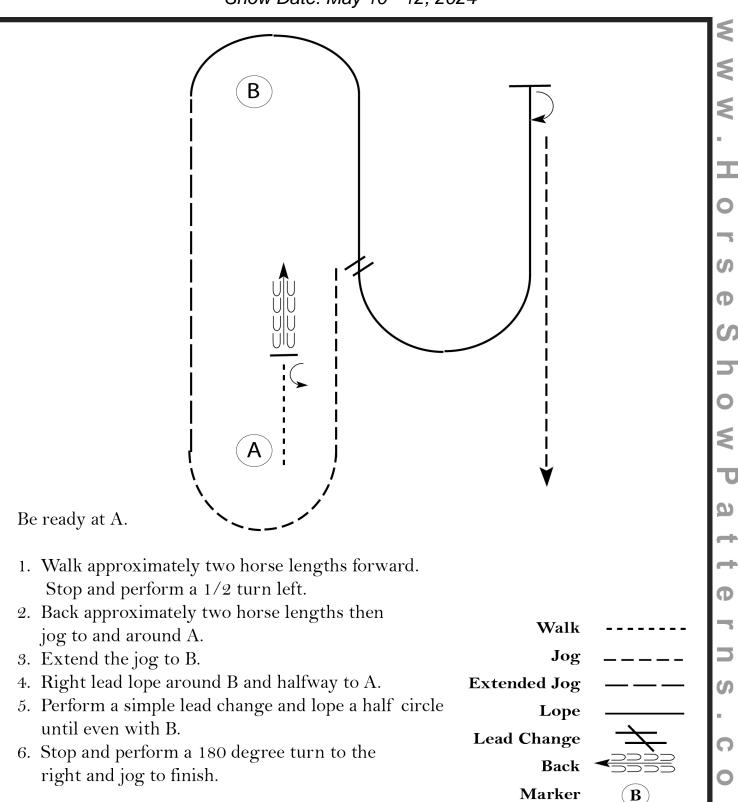
- 1. Canter on the right lead to and around B.
- 2. Halfway between B and C, change leads.
- 3. Canter on left lead to and around C.
- 4. Hand gallop from C to D.
- 5. At D, perform a posting trot on the right diagonal.
- 6. At B, two point at the trot until halfway to C.
- 7. Sitting trot to C.
- 8. Stop and back one horse length at C.



[HSE/3-25]

Western Horsemanship (All Novice/Masters)

Show Date: May 10 - 12, 2024



Φ.

ShowPatt

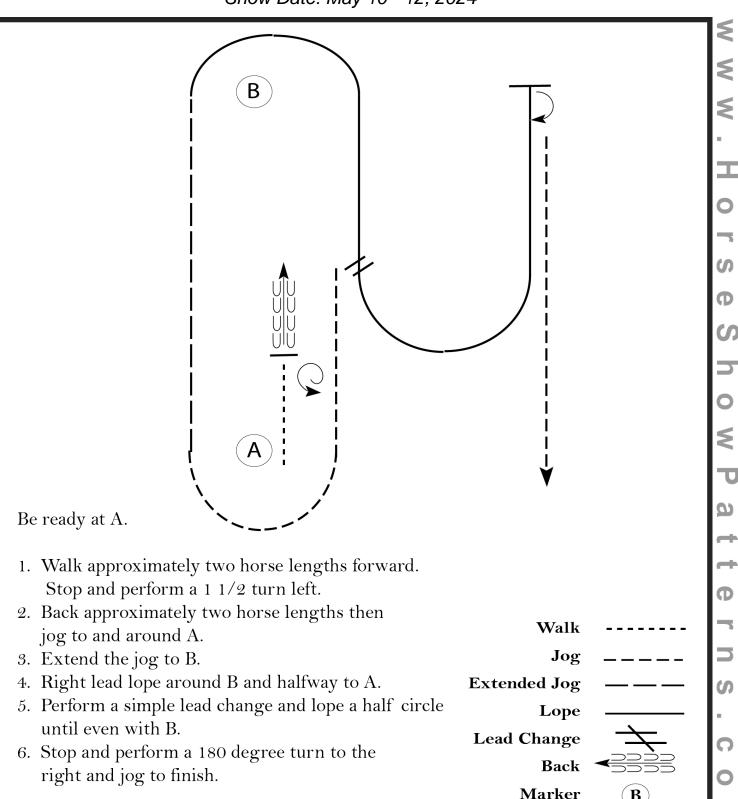
O

S

[WH/1-118]

Western Horsemanship (Non Pro/Amateur/Youth/Select)

Show Date: May 10 - 12, 2024



D

O

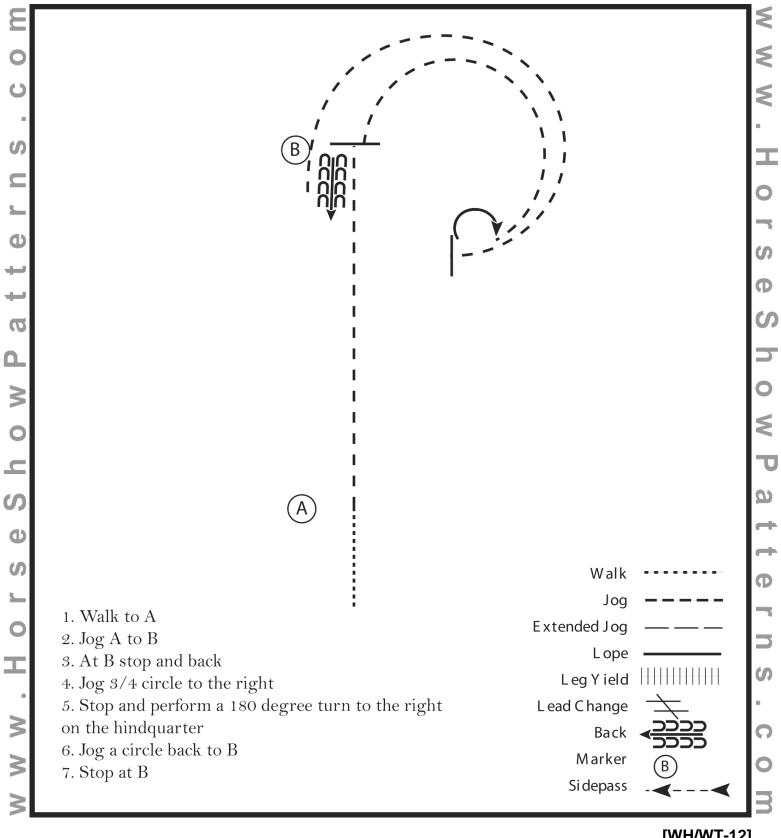
S

[WH/2-118]

В

Western Horsemanship (All Walk Trot)

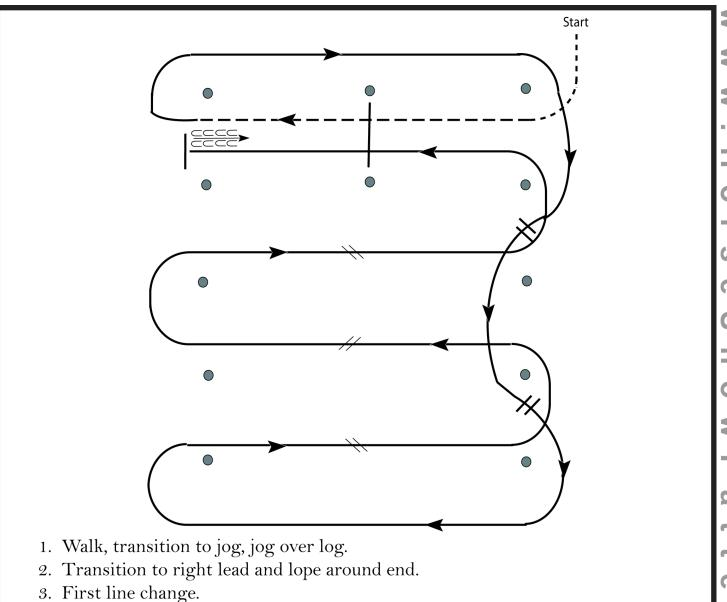
Show Date: May 10 - 12, 2024



[WH/WT-12]

Western Riding (Green / Novice)

Show Date: May 10 - 12, 2024



- 4. Second line change. Lope around end of arena.
- 5. First crossing change.
- 6. Second crossing change.
- 7. Third crossing change.
- 8. Lope over log.

erns.

seShowPatt

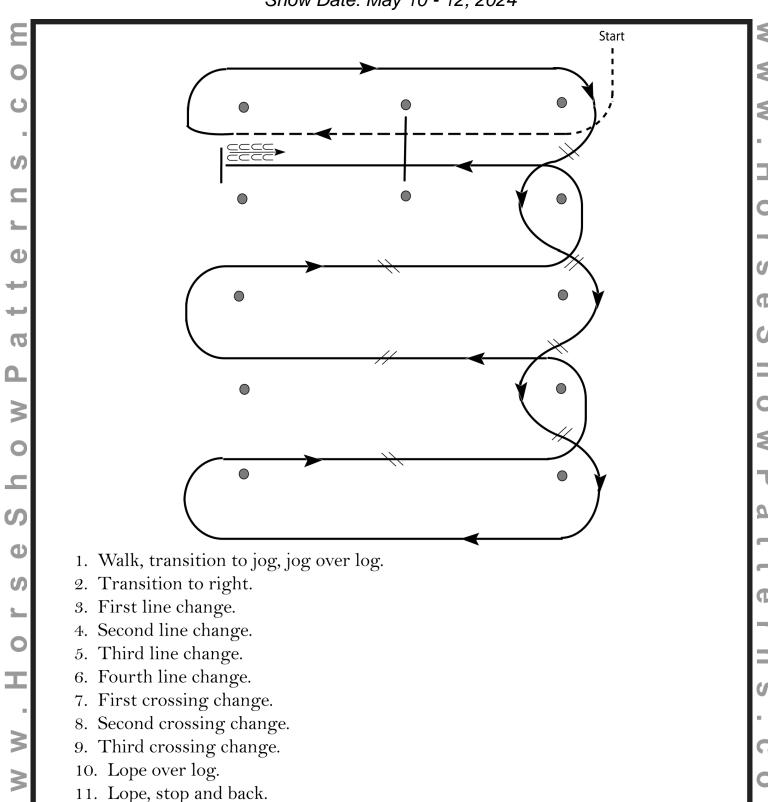
9. Lope, stop and back.

[WR/GP-3]

Western Riding (Youth, Non-Pro/Amateur, Open)

Show Date: May 10 - 12, 2024

erns.



[WR/OP-4]